Time allowed: 1 hour 45 minutes



GCSE CHEMISTRY

Н

Higher Tier Chemistry 1H

Specimen 2018

Materials

For this paper you must have:

- a ruler
- a calculator
- the periodic table (enclosed).

Instructions

- Answer all questions in the spaces provided.
- Do all rough work in this book. Cross through any work you do not want to be marked.

Information

- There are 100 marks available on this paper.
- The marks for questions are shown in brackets.
- You are expected to use a calculator where appropriate.
- You are reminded of the need for good English and clear presentation in your answers.
- When answering questions 02.3, 05.2, 08.5 and 09.4 you need to make sure that your answer:
- is clear, logical, sensibly structured
- fully meets the requirements of the question
- shows that each separate point or step supports the overall answer.

Advice

In all calculations, show clearly how you work out your answer.

Please write cle	early, in block capita	its.		
Centre number	Candidate number			
Surname				
Forename(s)				
()				
Candidate signa	ature			

0 1	This question is about halogens and their compounds.					
	Table 1 shows the boiling points and properties of some of the elements in Group 7 of the periodic table.					
			Table 1			
	C	Element	Boiling point in C	olour in a	queous	
			Fluo	rine -188 colourl	ess	
			Chlo	orine -35 pale gre	een	
	Bromine >	(orange				
	Iodine 18	4 brown				
0 1 . 1	Why does	iodine have a high	er boiling point tha	n chlorine?		
	Tick one b	00X.				[1 mark]
	Iodine is i	onic and chlorine i	s covalent			
	Iodine is l	ess reactive than c	hlorine			
	The coval	ent bonds betweer	n iodine atoms are s	stronger		
	The forces	s between iodine n	nolecules are stron	ger		
01.2	Predict th	e boiling point of b	romine.			[1 mark]

A redox reaction takes place when aqueous chlorine is added to potassium iodide solution.

The equation for this reaction is:

$$Cl2(aq) + 2KI(aq) \rightarrow I2 (aq) + 2KCl(aq)$$

0 1 . 3	Look at Table 1.		
	What is the colour of the final solution	n in this reaction?	
	Tick one box.		[1 mark]
	Brown		
	Orange		
	Pale green		
	Colourless		
0 1 . 4	What is the ionic equation for the reac	tion of chlorine with potassium iodide	
	Tick one box.		[1 mark]
	Cl2 + 2K → 2KCl		
	2I- + Cl2 → I + 2Cl-2		
	$I-+Cl \rightarrow I+Cl-$		
	$I-+K+\rightarrow KI$		

Question 1 continues on the next page

0 1 . 5	Why does potassium iodide solution conduct electricity?		
	Tick one box.		[1 mark]
	It contains a metal		
	It contains electrons which can move		
	It contains ions which can move		
	It contains water		
0 1 . 6	What are the products of electrolysing potassium iodide solution	?	
	Tick box. one		[1 mark]
	Product at cathode Product at anode		
	hydrogen iodine		
	hydrogen oxygen		
	potassium iodine		
	potassium oxygen		

0 2	An atom of aluminium has the symbol 27 Al
0 2 . 1	Give the number of protons, neutrons and electrons in this atom of aluminium.
	[3 marks]
	Number of protons
	Number of neutrons
	Number of electrons
0 2 . 2	Why is aluminium positioned in Group 3 of the periodic table?
	[1 mark]

Question 2 continues on the next page

0 2 . 3 In the periodic table, the transition elements and Group 1 elements are metals.

Some of the properties of two transition elements and two Group 1 elements are shown in Table 2.

Table 2

	Transitio	n elements	Group 1 elements		
	Chromium	Iron	Sodium	Caesium	
Melting point in °C	1857	1535	98	29	
Formula of oxides	CrO	FeO	Na2O	Cs2O	
Oxides	Cr2O	Fe2O			
	3	3			
	CrO2	Fe3O			

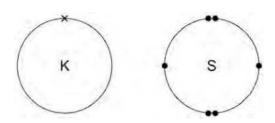
CrO3 4

Use your own knowledge and the data in Table 2 to compare the chemical and physical properties of transition elements and Group 1 elements.

[6 marks]

o 3 Figure 1 shows the outer electrons in an atom of the Group 1 element potassium and in an atom of the Group 6 element sulfur.

Figure 1

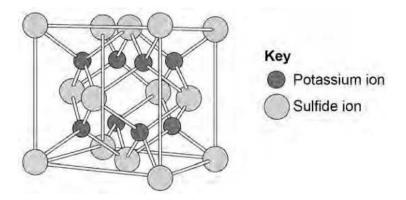


0 3 . 1	Potassium forms an ionic compound with sulfur.					
	Describe what happens when two atoms of potassium react withone atom of sulfur.					
	Give your answer in terms of electron transfer.					
	Give the formulae of the ions formed.					
	[5 marks]					
-						
-						

Question 3 continues on the next page

0 3 . The structure of potassium sulfide can be represented using the ball and stick model in Figure 2.

Figure 2



The ball and stick model is not a true representation of the structure of potassium sulfide.

Give one reason why.

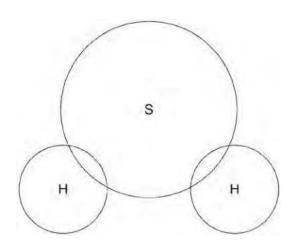
[1 mark]

Ω	3	3	Sulfur	r can also	form	covalent	bonds.

Complete the dot and cross diagram to show the covalent bonding in a molecule of hydrogen sulfide.

Show the outer shell electrons only.

[2 marks]



0 3 . 4 Calculate the relative formula mass (*Mr*) of aluminium sulfate, Al2(SO4)3

Relative atomic masses (Ar): oxygen = 16; aluminium = 27; sulfur = 32

[2 marks]

Relative formula mass =

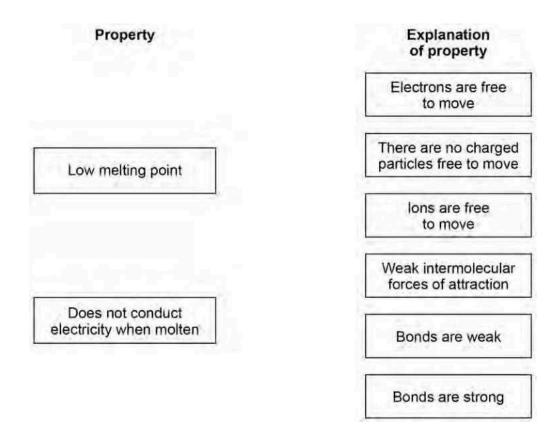
Question 3 continues on the next page

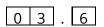
0 3 . 5

Covalent compounds such as hydrogen sulfide have low melting points and do not conduct electricity when molten.

Draw one line from each property to the explanation of the property.

[2 marks]

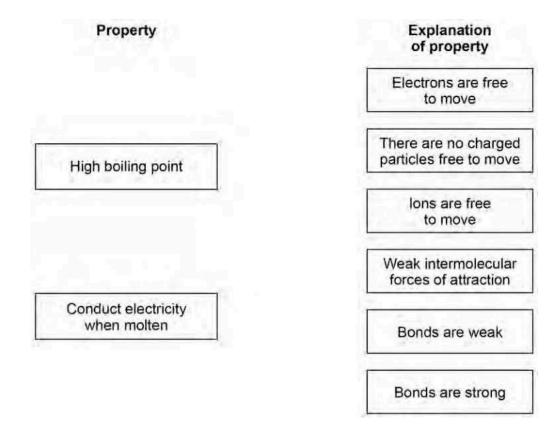




Ionic compounds such as potassium sulfide have high boiling points and conduct electricity when dissolved in water.

Draw one line from each property to the explanation of the property.

[2 marks]

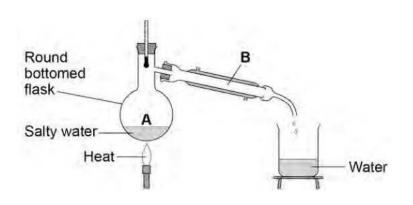


Turn over for the next question

0 4	Rock salt is a mixture of sand and salt.	
	Salt dissolves in water. Sand does not dissolve in water.	
	Some students separated rock salt.	
	This is the method used.	
	 Place the rock salt in a beaker. Add 100 cm3 of cold water. Allow the sand to settle to the bottom of the beaker. Carefully pour the salty water into an evaporating dish. Heat the contents of the evaporating dish with a Bunsen burner until salt crystals start to form. 	
0 4 . 1	Suggest one improvement to step 2 to make sure all the salt is dissolved in twater.	he
		[1 mark]
	The salty water in step 4 still contained very small grains of sand.	
0 4 . 2	Suggest one improvement to step 4 to remove all the sand.	
		[1 mark]
	Suggest one safety precaution the students should take in step 5.	
0 4 . 3		[1 mark]

Another student removed water from salty water using the apparatus in Figure 3.

Figure 3



Describe how this technique works by referring to the processes at

ANB.

[2 marks]

What is the reading on the thermometer during this process?

[1 mark]

0 5	A student investigated the reactions of copper carbonate and copper oxide with dilute hydrochloric acid. In both reactions one of the products is copper chloride.	
0 5	Describe how a sample of copper chloride crystals could be made from copper arbonate and dilute hydrochloric acid.	
	[4 mar	rks]

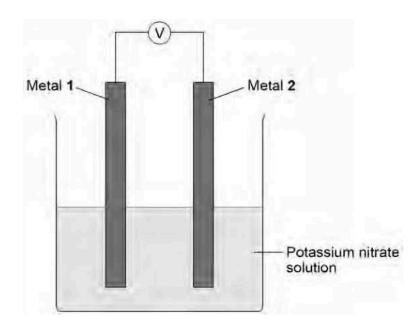
05.2	A student wanted to make 11.0 g of copper chloride.	
	The equation for the reaction is:	
	CuCO3 + 2HCl → CuCl2 + H2O + CO2	
	Relative atomic masses, <i>A</i> r: H = 1; C = 12; O = 16; Cl = 35.5; Cu	= 63.5
	Calculate the mass of copper carbonate the student should react with hydrochloric acid to make 11.0 g of copper chloride.	dilute [4 marks]
	Mass of copper carbonate =	g
0 5 . 3	The percentage yield of copper chloride was 79.1 %. Calculate the mass of copper chloride the student actually produced.	[2 marks]
	Actual mass of copper chloride produced =	g
	Question 5 continues on the next page	

05.4	Look at the equations for the two reactions:	
	Reaction 1 CuCO3(s) + 2HCl(aq) → CuCl2(aq) + H2O(l) + CO2(g)	
	Reaction 2 CuO(s) + 2HCl(aq) \rightarrow CuCl2(aq) + H2O(l)	
	Reactive formula masses: CuO = 79.5; HCl = 36.5; CuCl2 = 134.5; H2O = 18	
	The percentage atom economy for a reaction is calculated using:	
	Relative formula mass of desired product from equation × 100 Sum of relative formula masses of all reactants from equation	
	Calculate the percentage atom economy for Reaction 2.	
		[3 marks]
	Percentage atom economy =	%
05 .5	The atom economy for Reaction 1 is 68.45 %. Compare the atom economies of the two reactions for making copper chlor	ide.
	Give a reason for the difference.	
	[1	mark]

Turn over for the next question

0 6 A student investigated simple cells using the apparatus shown in Figure 4.

Figure 4



- If metal 2 is more reactive than metal 1 then the voltage measured is positive.
- If metal 1 is more reactive than metal 2 then the voltage measured is negative.
- The bigger the difference in reactivity of the two metals, the larger the voltage produced.

The student's results are shown in Table 3.

Table 3

Metal 2 Metal 1	Chromium	Copper	Iron	Tin	Zinc
Chromium	0.0 V				
Copper	1.2 V	0.0 V	0.0 V		
Iron	0.5 V	not measured	0.3 V	0.0 V	0.0 V
Tin	0.8 V	-0.4 V	-0.3 V	-0.6 V	
Zinc	0.2 V	-1.0 V			

0 6 . 1	The ionic equation for the reaction occuring at the zinc electrode in the simple cell made using copper and zinc electrodes is:				
	Zn → Zn2+ + 2e-				
	Zinc is oxidised in this reaction.				
	Give a reason why this is oxidation.				
	[1 mark]				
0 6 . 2	Look at Table 3.				
	Which one of the metals used was the least reactive?				
	Give a reason for your answer. [2 marks]				
	Metal				
	Reason				

Question 6 continues on the next page

0 6 . 3	Predict the voltage that would be obtained for a simple cell that has iron as metal 1 and copper as metal 2. Explain your answer.
	[3 marks]
0 6 . 4	Hydrogen fuel cells have been developed for cars.
	Write a word equation for the overall reaction that takes place in a hydrogen fuel cell. [1 mark]
0 6 . 5	Write the two half equations for the reactions that occur at the electrodes in a hydrogen fuel cell.
	[2 marks]

Turn over for the next question

O 7 Sodium carbonate reacts with dilute hydrochloric acid:

Na2CO3 + 2HCl → 2NaCl + H2O + CO2

A student investigated the volume of carbon dioxide produced when different masses of sodium carbonate were reacted with dilute hydrochloric acid.

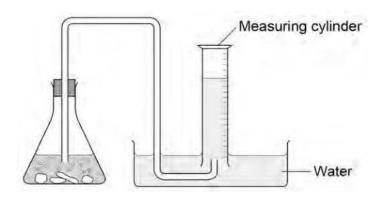
This is the method used.

- 1. Place a known mass of sodium carbonate in a conical flask.
- 2. Measure 10 cm3 of dilute hydrochloric acid using a measuring cylinder.
- 3. Pour the acid into the conical flask.
- 4. Place a bung in the flask and collect the gas until the reaction is complete.

The student set up the apparatus as shown in Figure 5.

0 7 . 1

Figure 5



Identify the error in the way the student set up the apparatus.

Describe what would happen if the student used the apparatus shown.

[2 marks]

The student corrected the error.

The student's results are shown in Table 4.

Table 4

Mass of sodium carbonate in g in	Volume of carbon dioxide gas cm3
0.07	16.0
0.12	27.5
0.23	52.0
0.29	12.5
0.34	77.0
0.54	95.0
0.59	95.0
0.65	95.0

The result for 0.29 g of sodium carbonate is anomalous.

Suggest what may have happened to cause this anomalous result.

[1 mark]

0 7 . 3	Why does the volume of carbon dioxide collected stop increasing at 95.0 cm3?
	[1 mark

Question 7 continues on the next page

0 7.4	What further work could the student do to be more certain about the minimum mass of sodium carbonate needed to produce 95.0 cm3 of carbon dioxide?	m
		[1 mark]
07.5	The carbon dioxide was collected at room temperature and pressure. The volume of one mole of any gas at room temperature and pressure is 24.0	dm3.
	How many moles of carbon dioxide is 95.0 cm3?	
	Give your answer in three significant figures.	
	L ²	! marks]
	mol	
0 7.6	Suggest one improvement that could be made to the apparatus used that we give more accurate results.	ould
	Give a reason for your answer.	
	L ²	! marks]

0 7 . 7	One student said that the results of the experiment were wrong because the first few bubbles of gas collected were air. A second student said this would make no difference to the results.				
	Explain why the second student was correct. [2 marks]				

Turn over for the next question

0 8	Sodium hydroxide neutralises sulfuric acid.	
	The equation for the reaction is:	
	2NaOH + H2SO4 → Na2SO4 + 2H2O	
0 8.1	Sulfuric acid is a strong acid. What is meant by a strong acid?	
	What is meant by a strong acid:	[2 marks]
	Write the ionic equation for this neutralisation reaction. Include state symb	ols.
0 8.2		[2 marks]

0 8 . 3	A student used a pipette to add 25.0 cm3 of sodium hydroxide of unknown concentration to a conical flask. The student carried out a titration to find out the volume of 0.100 mol/dm3 sulfuric acid needed to neutralise the sodium hydroxide. Describe how the student would complete the titration.	
	You should name a suitable indicator and give the colour change that would be [4 i	seen. marks]

Question 8 continues on the next page

The student carried out five titrations. Her results are shown in Table 5.

Table 5

itration 1 Titration 2 Titration 3	3 Titration 4	Titration 5		
olume of 0.100 mol/dm3 27.4 ulfuric acid in cm3	0 28.15 27	.05 27.15 27.	15	

sulfuric acid in cm3						
08.4 Concordant results				* * * * * * * * * * * * * * * * * * * *	of 0.100 m	al/dea 2
sulfuric acid added.	ident's conco	rdant resu	its to work ou	t the mean volu	ime or 0.100 m	ol/ams
					[2	2 marks]
					Mean volume	e = cm3

0 8 . 5	The equation for the reaction is:				
	2NaOH + H2SO4 → Na2SO4 + 2H2O				
	Calculate the concentration of the sodium hydroxide.				
	Give your answer to three significant figures.				
		[4 marks]			
	Concentration	on = mol/dm3			
08.6	The student did another experiment using 20 cm3 of sodium hydroxide a concentration of 0.18 mol/dm3.	solution with			
	Deletive formula mass (Mr) of NeOLL - 40				
	Relative formula mass (<i>Mr</i>) of NaOH = 40				
	Calculate the mass of sodium hydroxide in 20 cm3 of this solution.	ro 1.1			
		[2 marks]			
		Mass_= g			

Turn over for the next question

0 9 This question is about the reaction of ethene and bromine.

The equation for the reaction is:

 $C2H4 + Br2 \rightarrow C2H4Br2$

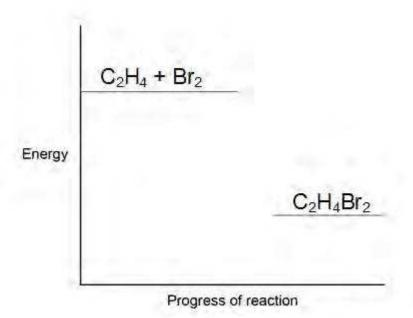
0 9 . 1 Complete the reaction profile in Figure 6.

Draw labelled arrows to show:

- The energy given out (ΔH)
- The activation energy.

[3 marks]

Figure 6



0 9 . 2	When ethene reacts with bromine, energy is required to break covalent bonds in the molecules.
	Explain how a covalent bond holds two atoms together.
	[2 marks]

Figure 7 shows the displayed formulae for the reaction of ethene with bromine.

Figure 7

The bond enthalpies and the overall energy change are shown in Table 6.

Table 6

	C=C	C-H	C-C	C - Br	Overall energy change
Energy in kJ/mole		612 412	348	276	-95

Use the information Br-Br bond.		Use the information in Br–Br bond.	Table 6 and Figure 7 to calculate the bond energy for th	
				[3 marks]
		Bond energy		
				kJ/mole

0 9 . 4 Figure 8 shows the reaction between ethene and chlorine and is similar to the reaction between ethene and bromine.

Figure 8

"The more energy levels (shells) of electrons an atom has, the weaker the covalent bonds that it forms."

Use the above statement to predict and explain how the overall energy change for the reaction of ethene with chlorine will differ from the overall energy change for the reaction of ethene with bromine.

[6 marks]

There are no questions printed on this page

